

PRODUCT DATASHEET DULUX D/E 13 W/827

OSRAM DULUX D/E | CFLni, 2 tubes, with 4-pin base for ECG operation



AREAS OF APPLICATION

- Offices, public buildings
- Shops
- Supermarkets and department stores
- Hotels, restaurants
- Industry

PRODUCT BENEFITS

- Extremly economical
- Good quality of light
- Excellent luminous flux
- Long service life
- Improved maintenance
- OSRAM System+ Guarantee in combination with OSRAM QUICKTRONIC ECG

PRODUCT FEATURES

- Average life: 20,000 h (with QUICKTRONIC)
- Color rendering index R_a : ≥ 80
- Dimmable (3...100 %)
- Short and compact pin-base lamp with double-turn tubes
- Single-ended four-pin plug-in G24q base
- Operates on battery, solar and AC power with suitable electronic control gear



TECHNICAL DATA

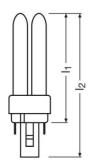
Electrical data

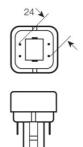
Rated lamp efficacy (HF data 25 °C)	Under clarification by authority and standardization body				
Rated wattage	13.00 W				
Nominal wattage	13.00 W				

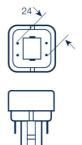
Photometrical data

Nominal luminous flux	900 lm				
Luminous flux at 25 °C	900 lm				
Rated luminous flux	900 lm				
Rated color temperature	2700 K				
Color rendering index Ra	≥80				
Rated LLMF at 2,000 h	0.90				
Rated LLMF at 4,000 h	0.84				
Rated LLMF at 6,000 h	0.83				
Rated LLMF at 8,000 h	0.81				
Rated LLMF at 12,000 h	0.79				
Rated LLMF at 16,000 h	0.78				
Rated LLMF at 20,000 h	0.77				
Light color (designation)	LUMILUX INTERNA				
Color temperature	2700 K				
Luminous flux	900 lm				
Color rendering index Ra	≥80				

Dimensions & weight







Diameter	12.0 mm
Overall length	129.0 mm
Length	131.0 mm
Length acc. to IEC standard	130 mm

Length with base excl. base pins/connection	115.00 mm		
Outer bulb	T11		
Maximum diameter	11.0 mm		

Lifespan

Nominal lamp life time	20000 h
Rated lamp life time	20000 h
Service life	13000 h ¹⁾
Rated lamp survival factor at 2,000 h	0.99
Rated lamp survival factor at 4,000 h	0.99
Rated lamp survival factor at 6,000 h	0.99
Rated lamp survival factor at 8,000 h	0.99
Rated lamp survival factor at 12,000 h	0.95
Rated lamp survival factor at 16,000 h	0.81
Rated lamp survival factor at 20,000 h	0.50
Operation mode LLMF/LSF	HF
Lifespan	20000 h ¹⁾

 $^{^{1)}}$ With preheat ECG

Additional product data

Base (standard designation)	G24q-1		
Mercury content	1.3 mg		

Capabilities

Dimmable	Yes
Suitable for indoor	Yes

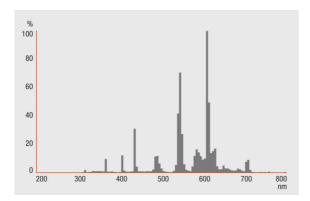
Certificates & standards

Energy consumption	15 kWh/1000h			
Energy efficiency class	A			

Country-specific categorizations

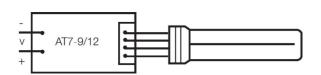
ILCOS	FSQH-13/827-/P/-G24q-1

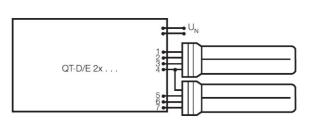
Light Distribution



Spectral power distribution

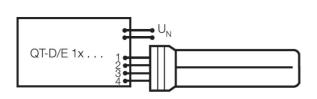
Wiring Diagram

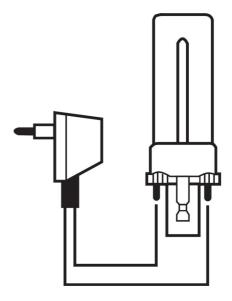




Wiring diagram

Wiring diagram





Wiring diagram Wiring diagram

EQUIPMENT / ACCESSORIES

- Suitable for operation on electronic control gear

SAFETY ADVICE

In case of lamp breakage: www.ledvance.com/brokenlamp

LOGISTICAL DATA

Product code	Packaging unit (Pieces/Unit)	nit) Dimensions (length x width x height)		Volume
4050300012131	Folding carton box 1	145 mm x 35 mm x 35 mm	48.00 g	0.18 dm ³
4050300245430	Shipping carton box 10	187 mm x 160 mm x 84 mm	543.00 g	2.51 dm³

The mentioned product code describes the smallest quantity unit which can be ordered. One shipping unit can contain one or more single products. When placing an order, for the quantity please enter single or multiples of a shipping unit.

DISCLAIMER

Subject to change without notice. Errors and omission excepted. Always make sure to use the most recent release.

DULUX D/E 13 W/827

PRODUCT DATASHEET

OSRAM DULUX D/E | CFLni, 2 tubes, with 4-pin base for ECG operation

Product name	Product name ECG	EAN	Nominal current	Nominal wattage + Power loss	Luminous flux at 25 °C	Number of lighting outlets	EEI – Energy Label
DULUX D/E 13 W/827	QT-ECO 1x4-16/220-240 L		0.10 A	14.00 W	850 lm	1	A2
	QT-ECO 1x4-16/220-240 S	4050300638584	0.10 A	14.00 W	850 lm	1	A2
	QTP-D/E 1x10-13	4008321181572	0.07 A	15.00 W	900 lm	1	
	QTP-D/E 2x10-13	4008321181596	0.13 A	29.00 W	2*900 lm	2	